

TD Active Global Infrastructure Equity ETF

3 Year Anniversary - A Truly Global Alternative



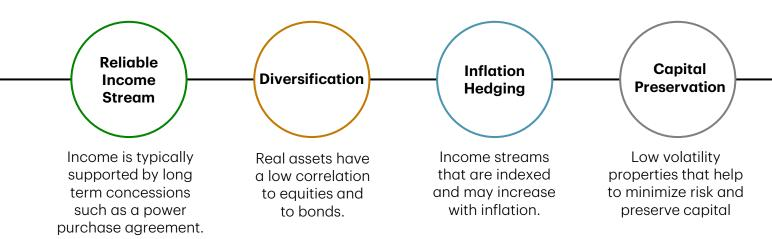


While it can easily be taken for granted, **infrastructure** makes a daily appearance in our lives - it builds, moves, and sustains our communities. This includes both transportation (ports, highways, railways and airports) and power infrastructure (batteries, transmission lines and electric grids).

Benefits of including infrastructure in a balanced portfolio

Just like we might not think about all the ways infrastructure supports our lives every day, we might not naturally think about the ways infrastructure can support our investment portfolios. Within a balanced portfolio, an allocation to infrastructure might be beneficial, and it may be able to move you closer to your financial goals. TD Asset Management Inc. (we, our, TDAM) has several solutions to help investors gain exposure to real assets, including **TD Active Global Infrastructure Equity ETF (TINF)**.

Real asset investment may be able to provide the following benefits:



Why TINF?

A Robust Investment Process

Which involves quantitative screens, qualitative analysis and team-based decision making.

Risk Management

Broad diversification, tactical management, and a low volatility focus.

Total Return Focus

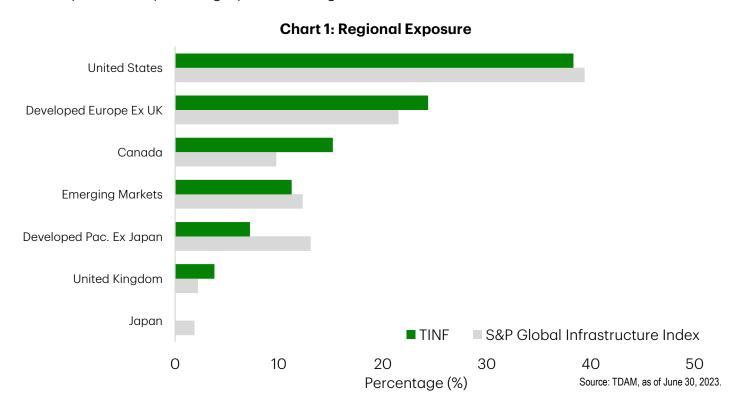
An active investment approach with a focus on total return.

A Robust Investment Process

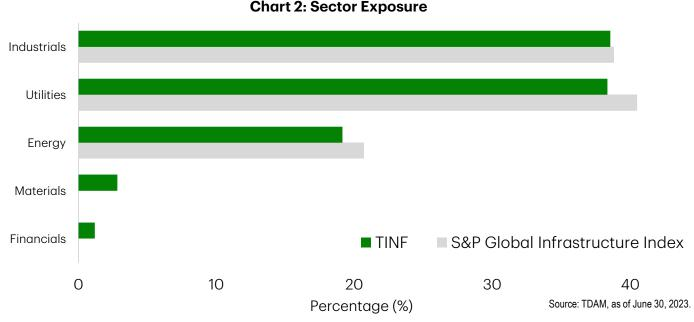
- **Quantitative Analysis:** A model for ranking companies on metrics such as high earnings-per-share, business momentum, and strong profitability metrics with the goal of identifying top-decile companies.
- **Fundamental Analysis:** Thorough bottom-up analysis of each company, focusing on its fundamentals, business model and competitive position, in order to identify growth drivers and validate superior profitability potential. All while maintaining an acute focus on valuation and aiming to ensure potential is rewarded at the current entry price.
- **3. Active Management:** Integration of Quantitative, Risk and Investment Teams aims to ensure a risk-conscious approach, verifying position diversification of sustainable growth drivers and performance.

Risk Management

TINF actively manages around 40-60 publicly listed infrastructure companies from the U.S., Europe (including the UK), Asia-Pacific (including Japan) and Canada. TINF may also have an allocation of up to 15% in emerging markets. We invest with conviction but also ensure that the portfolio isn't over-exposed to any one single position or region.



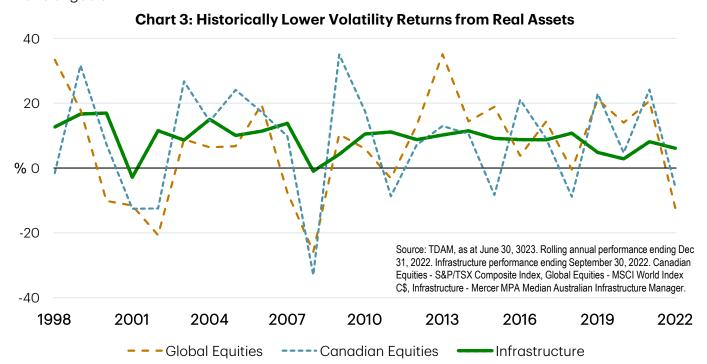
Another layer of diversification comes in the form of security selection. TINF focuses on both core traditional infrastructure as well as new-age infrastructure. Beyond the traditional bridges, highways and ports that come to mind, new-age infrastructure (e.g. servers, payment platforms and exchanges) can also support the technologies that shape our digital world.



TDAM has an active, day-to-day, investment process which has the ability to increase or decrease exposure to a region, sub-sector or specific company as new information comes to light. This can be particularly important as markets evolve and regimes change across the globe.

Total Return Focus

TINF is managed with a broad perspective which emphasizes both income generation and capital preservation. Exposure to real assets in general can assist in portfolio diversification, however, TINF's active management helps further lower correlations to broad market indices. This may help manage risk, mitigate outsized fluctuations, and may even provide a smoother path toward your financial goals.



Three Years of TINF

As TINF celebrates 3-years of history, it may be a good time to consider how real assets from TDAM such as infrastructure equities can help you in achieving your investment objectives. Benefits may include an ability to provide access to a differentiated income stream, help with portfolio diversification, as well as potentially providing some defence against inflation (by providing a linkage to Consumer Price index via long term contracts).

Performance:

Returns for periods greater than one year are annualized.

	1	3	6	Year-	1	3	Since	Inception
Returns as of June 30, 2023	Month	Month	Month	to-Date	Year	Year	Inception	Date
TD Active Global Infrastructure Equity ETF	0.62%	-2.53%	1.81%	1.81%	7.22%	8.19%	7.81%	5/26/2020

For more information about the TD Active Global Infrastructure Equity ETF, contact your investment professional.

Connect with TD Asset Management









The information contained herein has been provided by TD Asset Management Inc. and is for information purposes only. The information has been drawn from sources believed to be reliable. Graphs and charts are used for illustrative purposes only and do not reflect future values or future performance of any investment. The information does not provide financial, legal, tax or investment advice. Particular investment, tax, or trading strategies should evaluated relative to each individual's objectives Commissions, management fees and expenses all may be associated with investments in exchange- traded funds (ETFs). Please read the prospectus and ETF Facts before investing. ETFs are not guaranteed, their values change frequently and past performance may not be repeated. ETF units are bought and sold at market price on a stock exchange and brokerage commissions will reduce returns. Index returns do not represent ETF returns. The indicated rates of return are the historical total returns for the periods including changes in unit value and reinvestment of all distributions and do not take into account redemption, commission charges or income taxes payable by any unitholder that would have reduced returns. Past performance may not be repeated. Certain statements in this document may contain forward-looking statements ("FLS") that are predictive in nature and may include words such as "expects", "anticipates", "intends", "believes", "estimates" and similar forwardlooking expressions or negative versions thereof. FLS are based on current expectations and projections about future general economic, political and relevant market factors, such as interest and foreign exchange rates, equity and capital markets, the general business environment, assuming no changes to tax or other laws or government regulation or catastrophic events. Expectations and projections about future events are inherently subject to risks and uncertainties, which may be unforeseeable. Such expectations and projections may be incorrect in the future. FLS are not guarantees of future performance. Actual events could differ materially from those expressed or implied in any FLS. A number of important factors including those factors set out above can contribute to these digressions. You should avoid placing any reliance on FLS. Bloomberg and TD Asset Management Inc. is a wholly-owned subsidiary of The Toronto-Dominion Bank. The TD logo and other TD trademarks are the property of The Toronto-Dominion Bank or its subsidiaries.